Türk. entomol. bült., 2011, 1 (3): 135-143 ISSN

Orijinal araştırma (Original article)

The distribution of predatory mite species (Acari : Phytoseiidae) on ornamental plants and parks of Istanbul, Turkey¹

Ayşe YESİLAYER^{2*}

Sultan ÇOBANOĞLU³

Summary

This study was conducted to determine the natural enemies of phytophagous mites on deciduous trees, conifers, and shrubs in recreational areas of Istanbul, Turkey between 2006 and 2008. A total of 1200 plant samples were collected from 51 plant species. As a result, 11 predatory mites (Acari : Phytoseiidae) namely *Amblyseius andersoni* (Chant, 1957), *Euseius finlandicus* (Oudemans, 1915), *Kampimodromus aberrans* (Oudemans, 1930), *Neoseiulus insularis* (Athias-Henriot, 1978), *Typhlodromus* (*Typhlodromus*) *tiliae* Oudemans, 1929, *Typhlodromus* (*Typhlodromus*) *athiasae* Porath and Swirski, 1965, *Typhlodromus* (*Typhlodromus*) *cotoneastri* Wainstein, 1961, *Typhlodromus* (*Anthoseius*) *bagdasarjani* Wainstein and Arutunjan, 1967, *Typhlodromus* (*Anthoseius*) *recki* Wainstein, 1958, *Phytoseius finitimus* Ribaga, 1904 and *Paraseiulus triporus* (Chant and Yoshida-Shaul, 1982) were identified. *P. triporus* and *A. andersoni* was found associated with *Tydeus californicus* (Acari: Tydeidae) on *Carpinus betulus* L. (Betulaceae). *T.* (*T.*) *athiasae* was the most abundant phytoseiid species.

Key words: Mite, Phytoseiidae, predator, ornamental plants, Istanbul, Turkey

Anahtar sözcükler: Akar, Phytoseiidae, predatör, süs bitkileri, Istanbul, Türkiye

Introduction

Istanbul is one of Turkey's premier cities and contains a number of parks and recreational areas. These parks and recreational areas are significant in the city and comprise approximately 9,965,000 m² (Aksoy, 2001). Many groups of phytophagous and predatory mites are distributed in these parks. It is important to identify these pests and their predators at the species level.

Phytoseiid mites have a considerable economic impact because they are predators of several phytophagous mites, including spider mites (Tetranychidae). They include approximately 2300 species, found throughout the world (Moraes et al., 2004). Phtoseiids have received a great deal of attention because of their potential use in the biological control of plant-parasitic mites (Swirski & Amitai, 1982; Sekeroğlu, 1984; Çobanoğlu, 1992; Yıldız, 1998). There have been many studies of predatory mites in

¹ This manuscript is a part of senior authors' PhD. Thesis and it was presented at the XIII International Congress of Acarology, which was held on August 23–27, 2010 in Recife, Brazil.

² Soil and Water Resources Research Institute, 60212 Tokat, Turkey

³ Ankara University, Agricultural Faculty, Dept. of Plant Protection, 06110 Diskapi, Ankara, Turkey

^{*}Sorumlu yazar (Corresponding author) e-mail: ayesilayer@gmail.com

Alınış (Received): 15.03.2011 Kabul ediliş (Accepted):07.06.2011

different locations. In Hungary, a survey on different sources in different localities was recorded; it is included 28 phytoseiid, two stigmaeid, and four cheyletid species (Ripka, 1997, 1998). In Tunisia twelve species of phytoseiid mites were found, including a new genus and a new species on date palm production areas (Kreiter & Tixier, 2006) and nineteen phytoseiid species were reported in Iran (Rahmani *et al* 2010). Çobanoğlu (1989a, 1989b, 1992, 2004) and Sekeroğlu (1984) conducted several taxonomic studies on phytoseiid mites (Mesostigmata: Phytoseiidae) in the regions of Anatolia and the Thrace (Trakya) region of Turkey. Kasap et al. (2007) and Kasap & Çobanoğlu (2007) provided an inventory of the phytoseiid mites in apple and walnut orchards in the Van and Bitlis provinces of Turkey.

However, before this study, there were no available data on the phytoseiid mites of the Istanbul province, located in the western part of Turkey on the Marmara coast. The main objective of this study is to present observations and a quantitative assessment of phytoseiid mite species on ornamental plants in Istanbul during 2006-2008. Determining which mites are beneficial a key factor in the natural control of phytophagous mites is the other objective of this study.

Materials and Methods

Phytoseiid mites were collected from various ornamental plants and parks in Istanbul, Turkey between 2006 and 2008 at the following sampling sites: Avcılar, Beykoz, Büyükçekmece, Eyüp, Çatalca, Gaziosmanpaşa, Kartal, Kadıköy, Küçükçekmece, Maltepe, Sarıyer, Silivri, Sultanbeyli, Pendik, Tuzla and Ümraniye. Specimens were collected at weekly intervals from various areas and plants, including deciduous trees, conifers, parks, ornamental trees, home gardens, and shrubs in recreational areas of Istanbul province (Fig. 1). The samples were taken mainly from unsprayed areas during the growing seasons. In total, 1200 samples were taken from branches and leaves. Samples were transferred to the Entomology Laboratory of the Central Research Institute, Istanbul, in an icebox. Mites were removed from the leaf samples under a stereomicroscope and extracted using Berlese funnels. The predatory mites were preserved in 70% ethyl alcohol. After clearing the mite samples in lactophenol solutions, they were mounted in Hoyer's medium. The slides were dried (for 2–4 weeks) at 35°C. The identifications were based on Rowell et al. (1978), Kolodochka (1978), Arutunjan (1977), Beglyarov (1981) and Chant & Yoshida-Shaul (1987).

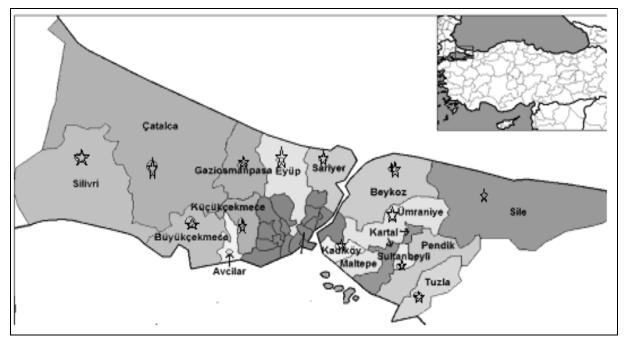


Figure 1. Surveyed areas in İstanbul during 2006 2008 (🛱 Sampling localities) (Anonymous, 2007).

The slides of the mounted specimens were deposited in the collection of both authors at the University of Ankara, Department of Plant Protection, Ankara and Soil and Aqua Research Institute, Tokat. All the plant samples were collected by the senior author.

Results and Discussion

Eleven predatory mites (Acari: Phytoseiidae) namely *Amblyseius andersoni* (Chant), *Euseius finlandicus* (Oudemans), *Kampimodromus aberrans* (Oudemans), *Neoseiulus insularis* (Athias-Henriot), *Typhlodromus* (*Typhlodromus*) *tiliae* Oudemans, *Typhlodromus* (*Typhlodromus*) *athiasae* Porath and Swirski, *Typhlodromus* (*Typhlodromus*) *cotoneastri* Wainstein, *Typhlodromus* (*Anthoseius*) *bagdasarjani* Wainstein and Arutunjan, *Typhlodromus* (*Anthoseius*) *recki* Wainstein, *Phytoseius finitimus* Ribaga, and *Paraseiulus triporus* (Chant and Yoshida-Shaul) were identified (Table 1, Fig. 2).

Phytoseiid Species	Host Plant	Number of Specimen	Abundance (%)
Amblyseius andersoni (Chant),	Viburnum tinus L.	5 ♀♀	5.95
	Carpinus betulus L.	3 ♀♀	3.57
Neoseiulus insularis(Athias-Henriot)	Picea pungens Engelm.	1 ♀	1.19
	Salix babylonica L.	3 ♀♀	3.57
Euseius finlandicus (Oudemans)	Acer negundo L.	1 ♀	1.19
Kampimodromus aberrans (Oudemans)	<i>Eriobotrya japonica</i> (Thunb.)	1 ♀	1.19
Typhlodromus(T.) tiliae Oudemans	Acer negundo L.	2 ♀♀	2.38
<i>Typhlodromus (T.) athiasae</i> Porath and Swirski	Pinus pinea L	8♀♀, 3♂♂	13.10
	Cupressus arizonica Greene	28♀♀, 2♂♂	35.73
	Cedrus atlantica (Endl.)	2 ♀♀	2.38
	Platanus orientalis Brot (L.)	1 ♀	1.19
	Quercus robur L.	1♀, 1♂	2.38
	Laurus nobilis L.	2 ♀♀	2.38
	Acer negundo L.	3 ♀♀	3.57
	<i>Eriobotrya japonica</i> (Thunb.)	4 ♀♀, 1 ♂	5.95
	Nerium oleander L.	1 ♀	1.19
	Malus communis L.	1 ♀	1.19
Typhlodromus (T.) cotoneastri Wainstein	Pinus pinea L.	1 ♀	1.19
	Cedrus atlantica (Endl.)	1 ♀	1.19
	Cupressus arizonica Greene	1 ♀	1.19
Typhlodromus (A.) recki Wainstein	Cedrus atlantica (Endl.)	1♀	1.19
<i>Typhlodromus</i> (<i>A</i> .) <i>bagdasarjani</i> Wainstein and Arutunjan	Picea pungens Engelm.	1♀	1.19
	Pinus pinea L.	1♀	1.19
Paraseiulus triporus Chant and Yoshida- Shaul)	Laurus nobilis L.	2 ♀♀	2.38
Phytoseius finitimus Ribaga	Carpinus betulus L.	1 ♀	1.19
	Cupressocyparis leylandii L.	1 ♀	1.19

Table 1. Predatory mite species (Phytoseiidae) collected from ornamental plants and parks of Istanbul, Turkey

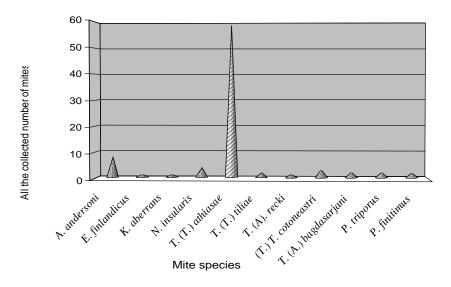


Figure 2. The number of identified Phytoseiidae species and their different stages in parks and urban areas of İstanbul.

Amblyseius andersoni Chant, 1957

Material examined: Şile: *Viburnum tinus* L. 1 December 2006, $(5 \uparrow \uparrow)$; Belgrad forest: *Carpinus betulus* L. 23 October 2007 $(3 \uparrow \uparrow)$.

Comments: This species was previously recorded in The Black Sea coast, The Marmara and Mediterranean regions of Turkey (Sekeroğlu, 1984; Çobanoğlu, 1989a, 1991, 2004). During this study, it was found associated with the colonies of *Agistemus terminalis* (Quayle, 1912) (Stigmaeidae).

Euseius finlandicus (Oudemans, 1915)

Material examined: The Yıldız Wood; Acer negundo 1 November 2006 (1♀).

Comments: *Euseius finlandicus* was collected in almost every region of Turkey. It is a common and widespread species in all regions of Turkey, on various plants including apple, hazelnut, pear, citrus, and grape (Swirski & Amitai, 1982; Düzgüneş & Kılıç, 1983; Sekeroğlu, 1984; Çobanoğlu, 1989a, 2004; İncekulak & Ecevit, 2002; Yanar & Ecevit, 2005). *Euseius finlandicus* was determined in the colonies of Tetranychidae, Eriophyidae, Tarsonemidae, Tydeidae, and some specimens were also observed on thrips (Çobanoğlu, 2004). It was observed in all the apple orchards in Van Lake Basin (Kasap & Çobanoğlu 2007).

Neoseiulus insularis (Athias-Henriot, 1978)

Material examined: Özgürlük Park: *Picea pungens* (Engelm.) 06 June 2006 (1♀); Yeniçiftlik; *Salix babylonica* L., 13 October 2007 (3♀♀).

Comments: Neoseilus insularis was previously reported from Thrace, the European part of Turkey (Çobanoğlu, 2004). In this study, *N. insularis* was found associated with *Agistemus terminalis* and *Tydeus californicus* on *Picea pungens*; it was also collected with *Typhlodromus* (*A.*) *bagdasarjani* and *Oligonychus ununguis* (Jacobi) (Tetranychidae) species on *Salix babylonica* L.

Typhlodromus (Typhlodromus) tiliae Oudemans, 1929

Material examined: Özgürlük Park: *Acer negundo* L. 1 November 2006 ($2 \stackrel{\circ}{\downarrow} \stackrel{\circ}{\downarrow}$).

Comments: *Typhlodromus* (*T*.) *tiliae* was previously reported on eggplant in Antalya (Çobanoğlu, 1989b and from apple trees in Turkey (Çobanoğlu, 1993). This species was also reported in a vineyard in France (Kreiter, 1991). In this study *Typhlodromus* (*T*.) *tiliae* was found with a *Cenopalpus lineola* Canestrini & Fanzago community on *Acer negundo*.

Typhlodromus (Typhlodromus) athiasae Porath and Swirski, 1965

Material examined: Ozgürlük Park; *Pinus pinea* L. 3 July 2006 $(3 \oplus \oplus)$, 7 July 2006 $(1 \oplus)$; *Cupressus arizonica* Green 10 July 2006 $(5 \oplus \oplus)$, 2 October 2007 $(1 \oplus)$, 22 July 2008 $(2 \oplus \oplus)$; *Cedrus atlantica* (Endl.) (Pinaceae) 31 August 2006 $(1 \oplus)$; *Platanus orientalis* L. 22 September 2006 $(1 \oplus)$; Dostlar Park; *Cupressus arizonica* 29 September 2006 $(1 \oplus)$, 16 October 2006 $(1 \oplus)$, 3 July 2007 $(1 \oplus)$, 19 September 2007 $(3 \oplus \oplus)$, *Nerium oleander* L. 11 December 2007 $(1 \oplus)$, Ziraat Okulu; *Cupressus arizonica* 6 September 2006 $(1 \oplus)$, 15 October 2007 $(1 \oplus)$, 20 December 2007 $(2 \oplus \oplus)$, Atatürk Park; *Pinus pinea* 19 October 2006 $(3 \oplus \oplus)$; Sultanahmet; *Cedrus atlantica* 1 November 2006 $(1 \oplus)$; Yıldız Wood; *Quercus robur* L. 1 November 2006 $(1 \oplus, 1 \triangleleft)$, *Laurus nobilis* L. 1 November 2006 $(2 \oplus \oplus)$, *Acer negundo* 1 November 2006 $(3 \oplus \oplus)$; SSK Park; *Cupressus arizonica* 18 October 2007 $(11 \oplus \oplus, 2 \triangleleft \triangleleft)$; SSK Park; *Pinus pinea* 18 October 2007 $(1 \oplus, 3 \triangleleft \triangleleft)$, Haliç Hospital; *Eriobotrya japonica* (Thunb.) 21 October 2007 $(4 \oplus \oplus, 1 \triangleleft)$; Halkalı; *Malus communis* L. 10 November 2008 $(1 \oplus)$.

Comments: *Typhlodromus* (*T.*) *athiasae* was previously recorded on citrus in Turkey (McMurtry, 1977; Çobanoğlu, 1989a; Kumral & Kovancı, 2004). *Typhlodromus* (*T.*) *athiasae* was the most common species on different host plants in Turkey. During this study, 59 specimens were collected from 10 different plant species.

Typhlodromus (Typhlodromus) cotoneastri Wainstein, 1961

Material examined: Özgürlük Park; *Pinus pinea* 3 July 2006 (1♀), Dostlar Park; *Cedrus atlantica* 29 September 2006 (1♀), SSK Park; *Cupressus arizonica* 18 October 2007 (1♀).

Comments: *Typhlodromus* (*T*.) *cotoneastri* was determined in the Thrace and Marmara regions of Turkey on apple, cherry, and pear trees (Düzgüneş & Kılıç, 1983; Çobanoğlu, 2004). In addition, it was found with colonies of *Bryobia rubrioculus* and *Cenopalpus pulcher* Canestrini & Fanzago (Tenuipalpidae) in Tatvan (Kasap & Çobanoğlu, 2007).

Typhlodromus (Anthoseius) bagdasarjani Wainstein and Arutunjan, 1967

Material examined: Özgürlük Park; *Picea pungens* 31 August 2006 (1♀), Kurtköy nursery; *Pinus pinea* 12 December 2007 (1♀).

Comments: *Typhlodromus* (*A*.) *bagdasarjani* was mentioned in association with *Tetranychus urticae* Koch, *Eriophyes tristriatus* (Nalepa) (Eriophyidae), and *Aceria hippophaenus* (Nalepa) (Eriophyidae) (Arutunjan, 1977). This species was reported on olive and tamarisk trees in Turkmenistan (Kolodochka, 1978). It was also reported from woody ornamental plants in Ankara (Çobanoğlu et al., 2003) and from *Pinus brutia* Ten. (Pinaceae) and *Pinus nigra* L. (Pinaceae) in Turkey (Bayram & Çobanoğlu, 2007). This species was found among colonies of *T. urticae* and stigmaeid mites from *Urtica urens* L. (Urticaceae) in Hakkari (Kasap & Çobanoğlu, 2009). During this study, this species was found with *Oligonychus ununguis* and *Pentamerismus oregonensis* McGregor (Tenuipalpidae) on *Picea pungens*.

Typhlodromus (Anthoseius) recki Wainstein, 1958

Material examined: Dostlar Park; *Cedrus atlantica* 16 October 2006 (1^o).

Comments: This species is common and widespread; these mites are found throughout Turkey (Swirski & Amitai, 1982; Sekeroğlu, 1984; Çobanoğlu, 1989a, 1991, 2004; Madanlar, 1992; Kumral, 2005; Bayram & Çobanoğlu, 2007).

Paraseiulus triporus (Chant and Yoshida-Shaul, 1982)

Material examined: The Yıldız Wood; *Laurus nobilis* 1 November 2006 ($2 \stackrel{\circ}{\downarrow} \stackrel{\circ}{\downarrow}$).

Comments: Paraseiulus triporus was previously reported from Malus communis L. (Rosaceae) in Turkey (Çobanoğlu, 2004). It was found associated with the population of *Bryobia rubrioculus* (Scheuten) (Tetranychidae), *Amphitetranychus viennensis* (Zacher) (Tetranychidae), *Aculus schlechtendali* (Nalepa) (Eriophyidae) and *Zetzellia mali* (Ewing) (Acari: Stigmaeidae) from malus trees in Van (Kasap & Çobanoğlu, 2007).

Phytoseius finitimus Ribaga, 1904

Material examined: The Belgrad Forest; *Carpinus betulus* 23 October 2007 (1♀), Kurtköy Nursery; *Cupressocyparis leylandii* (Dall. & Jaks.) 12 December 2007 (1♀).

Comments: *P. finitimus* is a very common species and found throughout Turkey. It was collected from apple leaves in Ankara (Çobanoğlu, 1997, 2004). The dorsal shield is lightly sclerotized and some of the dorsal setae are thickened, massive, and crenated (Çobanoğlu, 1997). During this study *Phytoseius plumifer* (Canestrini & Fanzago) was found with Tydeidae colonies and *Amblyseius andersoni* from *Cedrus atlantica.*

Kampimodromus aberrans (Oudemans, 1930)

Material examined: Haliç Hospital; Eriobotrya japonica 21 October 2007 (1♀).

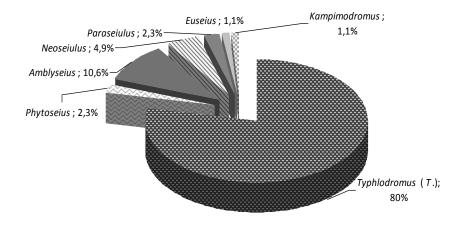
Comments: *Kampimodromus aberrans* is commonly found on various plants including apple, hazelnut, and pear, in all regions of Turkey (Swirski & Amitai, 1982; Düzgüneş & Kılıç, 1983; Çobanoğlu et al., 2003; Kasap & Çobanoğlu, 2007; Kasap et al., 2007). It had previously been collected among the colonies of Eriophyidae, Tarsonemidae, and Tenuipalpidae (Çobanoğlu, 2004) and was also associated with the colonies of Eriophyidae, Tarsonemidae, Tetranychidae, and Tydeidae in Hakkari (Kasap & Çobanoğlu, 2009). In this study this species was found with *Tetranychus urticae* Koch, *Arctoseius* sp. and *Typhlodromus* (*T*.) *athiasae* colonies in Istanbul province.

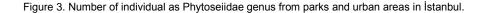
Conclusion

During this study, 51 plant species were sampled. Phytoseiid species were collected from 15 of these plant species, from which were collected 86 specimens. In the present study, 11 species of phytoseiid mites belonging to seven genera were recorded from Istanbul province;

Typhlodromus (*T.*) *athiasae* was the most common species. The number of genus and densities of 84 individuals were determined. *Typhlodromus* 80% (66), *Amblyseius* 10.6% (8), *Neoseiulus* 4.9% (4), two specimens (2. 3%), *Paraseiulus* and *Phytoseius* and one specimen *Euseius* and *Kampimodromus* (% 1.1), respectively (Fig. 3). *Typhlodromus* (*T.*) *athiasae* is commonly found on different plants including citrus, olive and the *Pinus* ecosystems in Turkey (Sekeroğlu, 1984; Çobanoğlu, 1989a).

The other phytoseiid species were: *Amblyseius andersoni*, *Typhlodromus* (*T.*) *tiliae*, *Euseius finlandicus*, *Kampimodromus aberrans*, *Neoseiulus insularis*, *Typhlodromus* (*T.*) *cotoneastri*, *Typhlodromus* (*Anthoseius*) *bagdasarjani*, *Typhlodromus* (*Anthoseius*) *recki*, *Paraseiulus triporus*, and *Phytoseius finitumus*.





Acer negundo, Cedrus atlantica, and Pinus pinea were the most populated host plants whereas the other plants were rarely colonized by phytoseiid mites. *Amblyseius andersoni* was collected from two ornamental plants, *T.* (*T.*) athiasae was collected from 10 different plant species. *Pinus pinea* (L.) was preferred by *T. athiasae*, *Euseius finlandicus* was found on *Acer negundo* in Istanbul and on 19 deciduous trees and shrub trees in parks (Kabicek & Koubkova, 1998). This mite species has been recorded on numerous trees and bushes in Finland (Tuovinen, 1994), and occurs mostly in temperate zones on deciduous fruit trees (Tuovinen & Roxy, 1991).

It is also potentially significant to consider them in the context of a biological control system and preserving the natural balance. Mite fauna, and especially beneficial mite fauna, are rich in Istanbul province. The effectiveness of these species for the control of pest species should be a further step in these studies. Controlling the pest species, in the context of ecological balance, is important for the recreational areas and urban ecosystems in Istanbul province.

Özet

İstanbul (Türkiye)'daki park ve süs bitkilerinde predatör akar (Acari : Phytoseiidae) türlerinin dağılımı

2006-2008 yılları arasında İstanbul (Türkiye) parklarından toplanan ibreli, yaprağını döken park ve süs bitkileri üzerinden zararlı akar türlerinin doğal düşmanı olan predatör akar (Acari: Phytoseiidae) türleri belirlenmiştir. Toplam 51 farklı bitki türünden 1200 bitki örneği alınmıştır. Survey sonucunda 11 phytoseiid türü belirlenmiştir. Bu türler *Amblyseius andersoni* (Chant,1957), *Euseius finlandicus* (Oudemans, 1915), *Kampimodromus aberrans* (Oudemans, 1930), *Neoseiulus insularis* (Athias-Henriot, 1978), *Typhlodromus* (*Typhlodromus*) *tiliae* Oudemans, 1929, *Typhlodromus* (*Typhlodromus*) *athiasae* Porath and Swirski, 1965, *Typhlodromus* (*Typhlodromus*) *cotoneastri* Wainstein, 1961, *Typhlodromus* (*Anthoseius*) *bagdasarjani* Wainstein and Arutunjan, 1967, *Typhlodromus* (*Anthoseius*) *recki* Wainstein, 1958, *Phytoseius finitimus* Ribaga, 1904 ve *Paraseiulus triporus* (Chant and Yoshida-Shaul, 1982) (Acari: Phytoseiidae)'dur.

Çalışmada, bu türlerden *T.* (*T.*) *athiasae* en yaygın phytoseiid türü olarak bulunurken, *A. andersoni, Tydeus californicus* (Acari:Tydeidae) ile birlikte Gürgen [*Carpinus betilus* L. (Betulaceae)] üzerinde tespit edilmiştir.

Acknowledgements

We thank Prof. Eddie Ueckermann (ARC Plant Protection Research Institute, South Africa) for his comments on a previous version of the manuscript.

References

- Anonymous, 2007. İstanbul Haritası Resimleri (Web page: http://www.turkiye-resimleri.com/r-istanbul-38-istanbulharitasi-3803.htm), (Erişim tarihi: Haziran 2007)
- Aksoy, Y., 2001. İstanbul Kenti Yesil Alan Durumunun İrdelenmesi, Doktora Tezi, İ.T.Ü Fen Bilimleri Enstitüsü. 233 s.
- Arutunjan, E. S., 1977. Key to phytoseiid mites of agricultural crops in the Armenian USSR. **Publishing House of the Academy of Sciences**, Armenian SSR, Erevan, 112 pp.
- Bayram, Ş. & S. Çobanoğlu, 2007. Mite fauna (Acari: Prostigmata, Mesostigmata, Astigmata) of coniferous plants in Turkey. Türkiye Entomoloji Dergisi, 31 (4): 279–290.
- Beglyarov, G. A., 1981. Keys to the determination of phytoseiid mites of the U.S.S.R. Information, Bulletin, Internal Organization for Biological Control of Noxious Animals and Plants, East Palaearctic Section, **2** (1): 97 pp.
- Chant, D. A. & E. Yoshida-Shaul, 1987. A world review of the soleiger species group in the genus *Typhlodromus* Scheuten (Acarina: Phytoseiidae). **Canadian Journal Zoology, 65**: 1770–1804.
- Çobanoğlu, S., 1989a. Phytoseiid mite species (Acarina: Phytoseiidae) determined in citrus orchards in some regions of Turkey. **Türkiye Entomoloji Dergisi, 13**: 163–178.
- Çobanoğlu, S., 1989b. Antalya ili Sebze Alanlarında Tespit Edilen Phytoseiidae Berlese 1915 (Acarina: Mesostigmata) Türleri. Bitki Koruma Bülteni, 29 (1–2): 47–64.
- Çobanoğlu, S., 1991. The distribution of phytoseiid species (Acari: Phytoseiidae) in important growing areas of Turkey. (Eds. In: Dusbabek, F. and V. Bukva). Modern Acarology (1). Academia, Prague and SPB Academic Publishing, The Hague, 565–570 pp.
- Çobanoğlu, S., 1992. An annotated list of mites found on the hazel of Turkey. Israel Journal of Entomology 25: 35-40.
- Çobanoğlu, S., 1993. Türkiye'nin Önemli elma bölgelerinde bulunan Phytoseiidae (Parasitiformis) türleri üzerinde sistematik çalısmalar IV. **Türkiye Entomoloji Dergisi**, **17** (4): 239–255.
- Çobanoğlu, S., 1997. New phytoseiid mites (Acarina: Mesostigmata) for Turkish fauna. Turkish Journal of Agriculture and Forestry, 21: 361–370.
- Çobanoğlu, S. 2004. Phytoseiid mites (Mesostigmata: Phytoseiidae) of Thrace, Turkey. Israel Journal of Entomology 34: 83–107.
- Çobanoğlu, S., C. Uysal & M. E. Ökten, 2003. The complex of the beneficial mite fauna of ornamental trees and shrubs in Ankara, Turkey. Entomologist's Monthly Magazine, 139: 7–12.
- Düzgüneş, Z. & S. Kılıç, 1983. Türkiye'nin önemli elma bölgelerinde bulunan Phytoseiidae (Acarina) türlerinin tespiti, bunlardan *Tetranychus viennensis* Zacher (Acarina: Tetranychidae) ile iliskileri bakımından en önemli türün etkinliği üzerinde arastırmalar. **Doğa Bilim Dergisi, 8**: 193–205.
- İncekulak, R. & O. Ecevit, 2002. A study on determination of harmful and beneficial mite species in apple orchards in Amasya and their population densities. Proceedings of the Fifth Turkish National Congress of Biological Control, Erzurum: 297–314 pp.
- Kabicek, J., & Z. Koubkova, 1998. Phytoseiid mites on plants of a city park. Plant Protection Science, 34: 142-45.
- Kasap, İ., R. Atlıhan, M. S. Özgökçe, M. B. Kaydan, E. Polat & A. Yarımbatman, 2007. Harmful and useful mite species determined in the walnut orchards around Van Lake. In: Proceedings of the Second Plant Protection Congress of Turkey, Isparta. 256 pp.
- Kasap, İ. & S. Çobanoğlu, 2007. Mite (Acari) fauna in apple orchards of around the Van Lake basin of Turkey. . Türkiye Entomoloji Dergisi, 31: 97–109.
- Kasap, İ. & S. Çobanoğlu, 2009. Phytoseiid mites Hakkari province, with *Typhlodromus* (*Anthoseius*) tamaricis Kolodochka, 1982 (Acari: Phytoseiidae), new record for the predatory mite fauna of Turkey. **Turkish** Journal of Zoology, 33: 301–308.
- Kolodochka, L. A., 1978. Handbook on identifying plants. Dwelling phytoseiid mites. Akamiya Nauk SSR, Institute Zoology, Kiev, 4–79.

- Kreiter, S., 1991. Les caractéristiques biologiques des acariens prédateurs d'acariens et leur utilasation en lutte biologique. **Programme Agriculture Viticole**, **108** (11): 247–262.
- Kumral, N. A. & B. Kovancı, 2004. Bursa ili Zeytin ağaçlarında bulunan akar türleri. **Uludağ Üniversitesi Ziraat Fakültesi Dergisi**, **18** (2): 25–34.
- Kumral, N. A. 2005, Bursa Ilinde Iliman Iklim Meyvelerinde Bulunan Zararlı ve Doğal Düşman Akarların Saptanması ve Panonychus ulmi (Koch)'nin Bazı Pestisitlere Karşı Duyarlılığı Üzerinde Araştırmalar. Uludağ Üniversitesi, Fen Bilimleri Enstitüsü, Bitki Koruma Ana Bilim Dalı, (Basılmamış) Doktora Tezi, 157 s.
- Madanlar, N., 1992. İzmir ve çevresinde turunçgil bahçelerindeki akar türlerinin. Türkiye II.Entomoloji Kongresi (28– 31 Ocak), Entomoloji Derneği Yayınları, 15: 683–691.
- McMurtry, J. A., 1977. Some predaceous mites (Phytoseiidae) on citrus in the Mediterranean region. **Entomophaga**, **22** (1): 19–30.
- Moraes, G. J., J. A. McMurtry, H. A. Denmark & C. A. Campos, 2004. A revised catalog of the mite family Phytoseiidae. **Zootaxa**, **434**: 1–494.
- Rahmani, H., K. Kamali, & F. Faraji, 2010. Predatory mite fauna of Phytoseiidae of northwest Iran (Acari: Mesostigmata). Turkish Journal of Zoology, 34: 497-508.
- Rowell, H. J., D. A. Chant, & R. I. C. Hansell, 1978. The determination of setal homologies and setal patterns on the dorsal shield in the family Phytoseiidae (Acarina: Mesostigmata). **Canadian Entomologist, 110**: 859–876.
- Ripka, G., 1997. Aphid and mite fauna of ornamental trees and shrubs. PhD dissertation, Budapest, IV + 209 pp.
- Ripka, G., 1998. New data added to the body of knowledge on the Tetranychid and Tenuipalpid fauna in Hungary (Acari: Prostigmata). Acta Phytopathology Entomology Hungary, 33 (3–4): 425–433.
- Şekeroğlu, E., 1984. Phytoseiid mites (Acarina: Mesostigmata) of Southern Anatolia, their biology and effectiveness as a biological agents on strawberry plants. Doğa Bilim Dergisi, D2, 8: 320–336.
- Swirski, E. & S. Amitai, 1982. Notes on predacious mites (Acarina: Phytoseiidae) from Turkey, with description of the male of *Phytoseius echinus* Wainstein and Arutunjan. **Israel Journal of Entomology,16**: 55–62.
- Tuovinen, T., 1994. Influence of surrounding trees and bushes on the phytoseiid mite fauna on apple orchard trees in Finland. Agriculture, Ecosystems & Environment, Vol. 50, 39-47.
- Tuovinen, T. & J.A.H. Rokx, 1991. Phytoseiid mites (Acari: Phytoseiidae) on apple trees and in surrounding vegetation in southern Finland. Densities and species composition. Experimental and Applied Acarology, Vol. 12: 35-46.
- Yanar, D. & O. Ecevit, 2005. Tokat ilinde elma (*Malus communis* L.) bahçelerinde görülen bitki zararlisi ve predatör akar türleri. **Ondokuz Mayıs Üniversitesi, Ziraat Fakültesi Dergisi, 20** (1): 18–23.
- Yıldız, S., 1998. Determination of the Phytoseiidae Species from Vegetable Growing Areas of The East Mediterranean-Turkey. MSc Thesis, Çukurova University Adana, 36 pp.